

# A Synthesis of Progress and Uncertainties in Attributing the Sources of Mercury in Deposition

Author(s): Steve Lindberg, Russell Bullock, Ralf Ebinghaus, Daniel Engstrom, Xinbin Feng, William

Fitzgerald, Nicola Pirrone, Eric Prestbo, and Christian Seigneur

Source: AMBIO: A Journal of the Human Environment, 36(1):19-33.

Published By: Royal Swedish Academy of Sciences

DOI: http://dx.doi.org/10.1579/0044-7447(2007)36[19:ASOPAU]2.0.CO;2

URL: http://www.bioone.org/doi/full/10.1579/0044-7447%282007%2936%5B19%3AASOPAU

%5D2.0.CO%3B2

BioOne (<u>www.bioone.org</u>) is a nonprofit, online aggregation of core research in the biological, ecological, and environmental sciences. BioOne provides a sustainable online platform for over 170 journals and books published by nonprofit societies, associations, museums, institutions, and presses.

Your use of this PDF, the BioOne Web site, and all posted and associated content indicates your acceptance of BioOne's Terms of Use, available at www.bioone.org/page/terms\_of\_use.

Usage of BioOne content is strictly limited to personal, educational, and non-commercial use. Commercial inquiries or rights and permissions requests should be directed to the individual publisher as copyright holder.

BioOne sees sustainable scholarly publishing as an inherently collaborative enterprise connecting authors, nonprofit publishers, academic institutions, research libraries, and research funders in the common goal of maximizing access to critical research.

# A Synthesis of Progress and Uncertainties in Attributing the Sources of Mercury in Deposition

A panel of international experts was convened in Madison, Wisconsin, in 2005, as part of the 8th International Conference on Mercury as a Global Pollutant. Our charge was to address the state of science pertinent to source attribution, specifically our key question was: "For a given location, can we ascertain with confidence the relative contributions of local, regional, and global sources, and of natural versus anthropogenic emissions to mercury deposition?" The panel synthesized new research pertinent to this question published over the past decade, with emphasis on four major research topics: long-term anthropogenic change, current emission and deposition trends, chemical transformations and cycling, and modeling and uncertainty. Within each topic, the panel drew a series of conclusions, which are presented in this paper. These conclusions led us to concur that the answer to our question is a "qualified yes," with the qualification being dependent upon the level of uncertainty one is willing to accept. We agreed that the uncertainty is strongly dependent upon scale and that our question as stated is answerable with greater confidence both very near and very far from major point sources, assuming that the "global pool" is a recognizable "source." Many regions of interest from an ecosystemexposure standpoint lie in between, where source attribution carries the greatest degree of uncertainty.

### **BACKGROUND**

The importance of attributing the sources of mercury (Hg) in deposition is now widely recognized, and it is critical for policy development. A panel of international experts was convened in Madison, Wisconsin, in July 2005, to address the state of science pertinent to source attribution. Our key question was this: For a given location, can we ascertain with confidence the relative contributions of local, regional, and global sources, and of natural *versus* anthropogenic emissions to Hg deposition?

Because several of the current participants were panel members at a similar workshop a decade ago (1), we agreed to develop this paper as an update and synthesis of important progress in measurements and modeling since that time. The major conclusions of our synthesis, and the rationale for reaching these conclusions are described in this paper.

#### **Definitions**

Mercury cycling research has matured, and papers now appear in all major Earth science journals. Because the Hg biogeochemical cycle is similar to those of carbon (C), sulphur (S), and nitrogen (N), the panel suggests that some earlier Hg cycling jargon is no longer useful, confusing to outside researchers, and perhaps should be avoided in new studies. The panel also agreed that the widespread use of some common terminology is confusing the development and implementation of Hg control policy. This is especially true of the phrase "global background Hg." This term may imply that the global pool is entirely "natural," although it is widely accepted that the majority (perhaps two-thirds) consists of Hg that was put into the global cycle by human activity. To facilitate the following discussion, the panel felt it was important to agree on this brief set of definitions (derived and updated from Expert Panel 1994):

- Anthropogenic emissions: The direct emissions of Hg from current human activities.
- Atmospheric half-life: The time required for the initial concentration of a chemical species to decrease by 50% (for a first-order removal process, half-life ≈ 70% of the lifetime).
- Atmospheric lifetime (or residence time): Mean time that a chemical species remains in the atmosphere before being removed.
- Atmospheric mercury depletion events: Periods during which rapid atmospheric oxidation reactions reduce the concentration of gaseous elemental Hg (Hg°) (sometimes to concentrations below 0.1 ng m<sup>-3</sup>), while producing oxidized gaseous and particulate Hg, and leading to elevated deposition.
- Bidirectional surface fluxes: The phenomenon by which the flux of gaseous Hg° across the air/surface interface (soil, vegetation, water) occurs in both directions. Regardless of whether the flux is directed up (emission) or down (deposition), it is basically the same phenomenon, though sometimes controlled by different factors.
- Global sources, global background, and global pool: The phrase global background Hg creates confusion regarding the contribution of anthropogenic emissions to deposition. The global atmospheric pool of Hg is a mixture of Hg emitted from all sources (both natural and anthropogenic) and is dominated by primary and secondary anthropogenic emissions, even at the most remote locations. Global background concentration refers to the average sea-level atmospheric concentration of Hg° at remote sites and is currently taken as ~1.5–1.7 ng m⁻³ in the Northern Hemisphere, ~1.1–1.3 ng m⁻³ in the Southern Hemisphere. The term "global sources" should be avoided, because "all sources are local" but have the capacity to contribute to the global pool.
- Mercury re-emission: The panel recommends against the continued use of this term. It was defined in the 1994 report as the emission of Hg into the atmosphere by biotic and abiotic processes from land and water surfaces, drawing on a pool of Hg that was previously deposited to Earth's surface after mobilization by anthropogenic or natural activities. Re-emitted Hg is emitted Hg, and, in most cases, it will be impossible to accurately state the true source of the Hg leaving the surface.
- Mercury speciation: A largely operationally defined distinction among various chemical and physical forms of atmospheric Hg. These include gaseous elemental Hg (Hg°); reactive gaseous Hg (RGM), consisting of various

- oxidized gaseous Hg(II) compounds; and particle-bound Hg  $(Hg_p)$ , consisting of various (commonly unknown) Hg compounds.
- Natural source emissions: The mobilization into the atmosphere of geologically bound Hg, undisturbed by human activities, by natural biotic and abiotic processes; after ~2000 years of Hg mobilization by human activity, it is doubtful that such emissions can be directly measured without some degree of interference from previously deposited anthropogenic Hg, except perhaps in new volcanic activity.

# THE GLOBAL MERCURY CYCLE AND SOURCE ATTRIBUTION

Attributing the sources of Hg deposited to sensitive receptors requires a clear understanding of the concepts of the global Hg cycle. Global-scale Hg cycling models (2) provide a useful perspective on the behavior and the fate of Hg in the environment. The last decade yielded insights into the dynamics and the chemistry associated with atmospheric Hg cycling. One of the major advances is the experimental observation of the presence and the production of RGM at remote locations, ranging from polar regions to the open ocean (3–6). A sense of the importance of more dynamic cycling of Hg between the Earth's surface and the lower atmosphere can be gained by modification of the Mason Fitzgerald Model (MFM) simulation (7).

The principal features of these global models remain, with the atmosphere and its chemical and physical processes, providing the primary medium for Hg mobilization and exchange in the environment. Uncertainties associated with the fluxes and reservoirs of the Hg cycle are part of the updated perspective. These simulations are usually considered, at best, factors of 2 scaling exercises, which can provide an uncertain but useful framework for generating hypotheses and planning experiments.

Given the caveats, the fluxes derived from the Mason and Sheu model show substantial changes compared with the 1994 MFM version (Table 1). For example, anthropogenic Hg emissions are about 50% smaller than the 20 and 10 Mmol  $y^{-1}$  used previously, in agreement with new estimates for source strengths and speciation (8, 9).

Uncertainties of  $\pm 30\%$  are given for total anthropogenic Hg emissions. The overall confidence in the portion of the human-related emissions entering the global pool and that depositing locally is around  $\pm 50\%$ . Terrestrial Hg emissions account for an estimated land to air flux of 8 Mmol y<sup>-1</sup>, which is enhanced compared with the value of 5in the prior MFM simulation. Given the difficulties of scaling results from studies conducted in limited geographic regions to the entire terrestrial realm (10), these categories are highly uncertain (greater than  $\pm 50\%$ ).

The RGM/Hg° cycling at the air-sea interface appears to be significant, with 5.7 Mmol  $\rm y^{-1}$  of the 13 Mmol  $\rm y^{-1}$  estimated to be evading from the oceans returning to the sea surface in deposition. Comparable RGM/Hg° dynamics in the terrestrial realm are contained in the combined wet and dry deposition fluxes. Approximately 3 Mmol  $\rm y^{-1}$  are attributed to remote dry deposition to land, and this term includes fluxes associated with polar depletion events. Mercury depositional fluxes associated with precipitation might exhibit uncertainties of about  $\pm 30$ –50% for both the oceanic and continental reservoirs; dry deposition is more uncertain.

The atmospheric Hg burden shows little change in the updated global Hg model. The average residence time for Hg in the global pool is approximately 0.75 y (compared with 1 y for the MFM model), and the uncertainty in this estimate is about a factor of 2. This global perspective provides an interesting contrast to recent reports of fast Hg oxidation kinetics, leading to estimates of much shorter residence times for Hg in certain situations [e.g., polar regions, marine boundary layer (MBL), upper troposphere], as discussed in the Deposition Mechanisms and Source Attribution section below. This highlights the complexity of the global cycle and suggests the importance of Hg emissions from natural surfaces in maintaining the global pool. It has been suggested that the lifetime of gaseous Hg should be considered a regional, not global, variable (11).

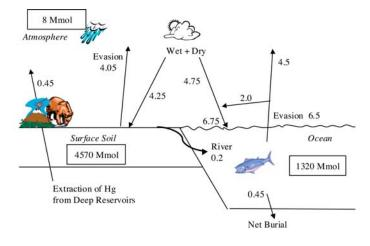
### Historic Anthropogenic Trends in the Global Cycle

The preindustrial simulation from Mason and Sheu (12) is juxtaposed with the modern one in Figure 1. Because such simulations are internally consistent, it is likely that the relative strengths of sources and sinks for Hg may be better constrained than the actual fluxes. Accordingly, the global Hg cycle today has been greatly altered by human-related transfer of Hg from deep geological stores to Earth's surface, especially since the onset of the industrial period (ca. 1850).

The evidence for the long-term change comes from historic records of Hg deposition preserved principally in lake sediments but also in peat deposits and glacial ice. Although these historic archives are complex recorders of atmospheric deposition, there is a large body of experimental and observational evidence for their reliability (13). A growing number of these core records from remote sites in both the Northern and Southern hemispheres demonstrates about a threefold increase (2×-4×) in Hg deposition since preindustrial times (14–17). This convergence of data is significant, because it suggests that anthropogenic emissions have altered Hg fluxes to about the same degree throughout the world, even though contemporary Hg deposition exhibits large temporal and spatial variability.

By accepting the assumptions of these models and that preindustrial Hg deposition was less than current deposition by a factor of three, the global Hg budget in preindustrial times

Emissions	MS* (units Mmol y <sup>-1</sup> )	MFM† (units Mmol y <sup>-1</sup> )	Deposition	MS* (units Mmol y <sup>-1</sup> )	MFM† (units Mmol y <sup>-1</sup> )
Direct anthropogenic	12	20	Wet deposition to ocean	9.7	10
Land emissions‡	8	5	Dry deposition to ocean	5.7	
			Remote wet deposition to land	10.0	15
Ocean emissions (evasion) ‡	13	10	Remote dry deposition to land	2.9	
			Local deposition to land	4.7	10
Total	33	35	Total	33	35
* From Ref. 7.					
† From Ref. 2					



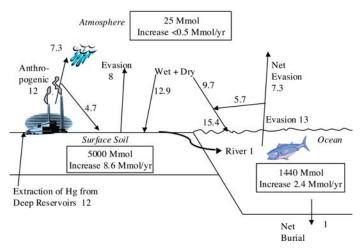


Figure 1. Global mercury fluxes and reservoirs in preindustrial (upper) and modern (lower) times; all fluxes are in Mmol  $y^{-1}$  (from Mason and Sheu (12): the term "evasion" from land should be "emission"). Reproduced by permission of the American Geophysical Union.

was dominated by natural evasional fluxes. A comparison of these 2 models (modern and preindustrial) suggests that about one half of the current evasional fluxes from land and ocean is ultimately of anthropogenic origin. This Earth-surface recycling of anthropogenic Hg accounts for about a third of the total present-day atmospheric inputs, whereas new point-source releases and natural emissions (land and ocean) each represent another third.

The models assume no change in atmospheric residence time; however, it is possible that increased concentrations of atmospheric ozone have contributed to higher rates of contemporary Hg deposition, at least regionally (17) and perhaps globally (however, other oxidants such as OH radicals may not have increased similarly). If so, this would imply a slower atmospheric cycling in preindustrial times (relative to today), which, in turn, would require a proportionally larger pool of atmospheric Hg than currently represented in the preindustrial model.

The magnitude of change in Hg deposition to remote terrestrial areas caused by human activity is fairly well constrained by lake-sediment records, with an uncertainty of about 30% (e.g., a 3  $\pm$  1× increase). With far fewer records, trends in the Southern Hemisphere are less secure, and additional sites are needed to solidify current estimates for this part of the world. Moreover, some European peat-core records and a single ice-core profile from the Freemont Glacier (Wyoming, US) suggests an earlier and larger increase in deposition (10×-30×), implying significant preindustrial chang-

es in Hg emissions, possibly related to earlier Hg mining and metallurgy (18–20).

In the final analysis, core records are complex processors of atmospheric Hg and need to be interpreted with caution. Sedimentary processes, such as post-depositional migration and diagenesis, dating uncertainties, and natural variability among (and within) sites, make it unwise to conclude too much from one, or even several, cores. This is especially true for longer (millennial) time scales where factors controlling Hg burial may change.

# Deposition Response to Reduced Emissions on the Global Scale

Because of emission of Hg from large stores at the Earth's surface, reductions in anthropogenic inputs will not produce a linear decrease in Hg deposition, especially at remote locations that are dominated by input from the global Hg pool. Deposition declines are expected to lag emission reductions, depending on the response time of the global Hg reservoirs to changing inputs. Because of rapid cycling of Hg in the atmosphere and surface ocean (0–100 m), these pools should achieve a steady state within a few years with respect to reduced loadings. The larger and more slowly cycling Hg reservoir in the ocean thermocline could delay this response by 1 to 2 centuries. However, the net effect of this lag on atmospheric fluxes should be small given the modest (20%) anthropogenic Hg enrichment of the thermocline (17).

The response of the terrestrial soil pool to reduced Hg emissions is less clear. Although the net change in Hg storage in the reservoir of the global soil profile from anthropogenic inputs is probably not large (10% for the entire industrial period), most of the actively cycling Hg likely resides in the top few millimeters to centimeters of soil (21) where anthropogenic enrichment is far greater than for the soil reservoir as a whole (1). If Hg emission rates from this near-surface pool are high, then changes in terrestrial emissions could lag reductions in anthropogenic loading by many years. On the other hand, if terrestrial surface emission is driven largely by Hg° production from contemporary deposition—as suggested by recent experiments with Hg isotope additions (22–24)—then the surface soil reservoir may actually represent a long-term sink for Hg inputs, and Hg surface emission can be expected to follow deposition reductions in step.

The response of Hg deposition rates to emission reductions close to anthropogenic sources is expected to be much more rapid than that at remote locations, largely because near-field Hg deposition is probably dominated by local Hg(II) emissions. Indeed, there is good historical evidence from lake-sediment records for rapid and large (30–50%) declines in Hg deposition from urban areas in the United States and Europe (14, 25–26), as well as more widespread declines for the northeastern United States (27). These declines occurred over the last 1 to 3 decades and correspond with known reductions in local and regional Hg emissions for the same areas. However, archives provided by lake sediments are not especially responsive to changes in Hg deposition in remote locations over the recent past (e.g., ~10-20 years). The natural variability, typically low sedimentation rates, and slow Hg transport through catchment soils (27) limit their applicability within this recent time frame.

# Final Perspectives on Global Cycling

It is evident that essential global-scale information for the modern cycling of Hg and its behavior and fate over the past 3 decades is lacking. New and innovative approaches are needed to address potential inconsistencies and to answer the question as to whether Hg is increasing or decreasing in the biogeochemically active reservoirs at the Earth's surface. For example, Mason and Gill (28) recently reported that Hg in the upper ocean near Bermuda declined between 1979 and 1999-2000. Asian Hg emissions are suggested to be increasing in a dramatic fashion, yet neither the long-term measurements of Hg in rain by the Mercury Deposition Network (MDN) network in North America, nor those of total gaseous mercury (TGM) in the air at Mace Head, Ireland, yet reflect the signal from these new emissions (29, 30). The relative constancy of the modern atmospheric pool at 25 Mmol is an important constraint for global Hg simulations and budgets. This boundary condition places limits on the likely ranges for fluxes and their uncertainties. However, there are documented recent increases in the oxidation potential of the atmosphere, which might account, at least in part, for the discrepancy between TGM trends (steady or decreasing) and Hg emission inventories (increasing). It is reasonable to ask just how uncertain are the inventories.

# ATMOSPHERIC EMISSIONS AND SOURCE ATTRIBUTION

## **Background**

Modeling the transport and deposition of Hg to receptors and understanding its source attribution requires improved data on the spatial and temporal trends in atmospheric emissions. Mercury is emitted into the atmosphere primarily as elemental gaseous Hg° and divalent Hg(II) species that can take both gaseous or particulate forms. Emission of gaseous dimethylmercury is also known to occur [e.g., in landfill gas (31) and possibly from the ocean surface (32)]. Although it may explain observations of methylmercury in rain and snow, dimethylmercury represents a very small fraction of emitted Hg. On a global scale, the atmospheric Hg cycle is dominated by elemental Hg vapor. However, the emission speciation of Hg is determined by the source characteristics and consequently shows large regional variability. Atmospheric fate and, especially, Hg deposition are strongly linked to the speciation of Hg released into the atmosphere. The deposition pathway is dominated by the flux of emitted Hg(II) compounds [termed "reactive gaseous mercury" (RGM)], and the oxidation of emitted elemental Hg vapor to Hg(II).

### **Anthropogenic Emissions and Regional Trends**

Accurate emission inventories of Hg are critical, because they are used to drive atmospheric chemical-transport and source-receptor models for the prediction of Hg deposition rates. These atmospheric Hg models are particularly sensitive to the accuracy of the emissions speciation profile, because the different species can be wet or dry deposited at vastly different rates.

As a result of the global interest in Hg, we are beginning to develop a much clearer picture of trends in emissions. Between 1990 and 2000, the trends were derived for continental anthropogenic Hg emissions as summarized in Table 2.

#### Uncertainties

Policy decisions based on source attribution must be developed with a good understanding of the levels of uncertainty that are involved. The uncertainty of emission estimates assigned to individual source categories in this work are listed in Table 3 (8). A conservative assessment of uncertainties in both emission factors and speciation (9) was used to assess overall uncertainties in the continental inventories for the year 2000 (Table 4).

Among Asian countries, China is now regarded as the largest anthropogenic Hg emission source. However, there are very limited data on Hg emission factors from different source categories in China, which are typically adopted from studies conducted in Europe and North America with similar sources. Because the processes and pollution-control techniques used in the industrial activities in China may differ dramatically from those in developed countries, the Hg emission factors in China could significantly differ from the implied assumptions.

Emission inventories are necessarily retrospective and, therefore, current emissions are less certain. However, it can be assumed that current North American and European emissions will remain constant or decrease slightly over time. Emissions from the other continents, especially with highly dynamic economies, may continue to increase.

#### Agreement of Emission Inventories with Observational Data

Variations in the global atmospheric Hg pool and its interhemispheric distribution provide essential information regarding the cycling of Hg and its relations to natural and anthropogenic sources, and act as a key constraint for models. Although atmospheric Hg monitoring stations have increased, the database is sparse, especially in remote locations. Slemr et al. (33) attempted to reconstruct the worldwide trend of atmospheric Hg (TGM) concentrations from long-term measurements of known documented quality at 6 sites in the Northern Hemisphere, 2 sites in the Southern Hemisphere, and multiple ship cruises over the Atlantic Ocean made since 1977 (Fig. 2).

• • • • • • • • • • • • • • • • • • • •		
Continent	1990–1995	1995–2000
Africa	Twofold increase	Constant level: 400 t y <sup>-1</sup>
Asia	Twofold increase	Constant level: 1200 t y <sup>-1</sup>
Australia	Twofold increase	Constant level: 100 t y <sup>-1</sup>
Europe	Decline from 550 to 300 t y <sup>-1</sup>	Further reduction to 200 t y <sup>-1</sup>
North America	Slight decline	Fairly constant: 200 t y <sup>-1</sup>
South America	30% increase	Fairly constant: 80 t y-1

Table 3. Uncertainty of Hg emission e category.*	estimates by source
Industrial source	Uncertainty
Stationary fossil fuel combustion Nonferrous metal production Iron and steel production Cement production Waste disposal and incineration Mercury and gold production	$\pm 25\%$ $\pm 30\%$ $\pm 30\%$ $\pm 0\%$ as much as $5 \times \dagger$
* From Ref. 9.	
† The information on emissions from Hg production, gold p the use of Hg for various purposes is incomplete.	production, waste disposal, and

Table 4. Uncertainty of Hg emission estimates by continent.				
Continent	Uncertainty (±%)			
Africa	50			
Asia	40			
Australia	30			
Europe	30			
North America	27			
South America	50			

The authors interpreted this information to suggest that the TGM concentrations in the global atmosphere had been increasing since the first measurements in 1977 to a maximum in the late 1980s, after which Hg concentrations decreased to a minimum in 1996 and then remained constant at a level of about 1.7 ng m<sup>-3</sup>. It was also hypothesized that the observed temporal profile was primarily the result of the trends in global Hg use, supply, and emissions. The temporal trend displays a qualitative relation to changes in the global Hg supply (e.g. see Swain et al., in this issue, p. 46). Although these estimates do not quantitatively reflect the reported emission decrease between 1990 and 1996 (34), this trend may be complicated by trends in the oxidation potential of the atmosphere (33).

This analysis includes several significant assumptions, which make a null hypothesis (i.e., there has been little change in TGM since 1977) equally likely. First, it is assumed that stations on or bordering the Atlantic Ocean provide trend data for TGM that is representative of the worldwide pattern. Second, the principal data for the hypothesized global increase in TGM during the mid-1980s is provided by 1 station, Rörvik, near Gothenburg, Sweden, which is likely to have been affected by regional Hg sources (i.e., eastern Europe before the breakup of the USSR) and perhaps should not be included in a global sense. As noted in Slemr et al. (33), major declines in Hg wet deposition were reported for southwestern Sweden from 1987-1989 to 1997 and are attributed to the large reductions in Hg emissions from eastern Europe (35). If Rörvik were excluded, then the data suggest there has been little change in total gaseous Hg levels in the atmosphere between 1977-1978 and 2002 for most of the stations bordering the Atlantic Ocean.

Additional support for the null hypothesis is provided by TGM measurements for the Southern Hemisphere. The Southern Hemisphere data are seen in the upper portion of Figure 2, along with additional results from several investigations conducted in the south and equatorial Pacific Ocean between 1980 and 1990 (5, 36–38). These combined TGM results for the Southern Hemisphere do not suggest that there has been much change in TGM levels in the global remote atmosphere over the past 25–30 years. Although it may appear that these competing hypotheses on atmospheric TGM levels in recent times would be disconcerting, this situation is not unusual and often aids the development of research strategies. For example, the value of long-term atmospheric Hg monitoring stations and the need for additional sites is obvious, especially in the remote Southern Hemisphere.

Other atmospheric chemistry measurements at the receptor can also provide useful information on source attribution. Mercury isotope mass spectrometry is now capable of detecting differences in the natural isotopic signatures between different sources of Hg (different cinnabars, biota versus coal, or sediments of different origin), though the method has yet to be tested in ambient air (39). Similarly, such methods as realtime aerosol mass spectrometers hold promise for rapid measurement of tracers of convenience for use with near realtime measurements of Hg° and Hg<sub>p</sub> near source areas. Similar methods proved useful in source attribution (40). Another useful comparison involves measurements of the ratio of 2 or more gaseous compounds or substances in the atmosphere to derive quantitative information on emission source strengths. It assumes that the emission ratio of 2 compounds at their source is reflected in their relative ambient concentration at a distance after mixing and dilution. This approach further assumes i) no chemical or physical losses (or comparable losses), ii) a constant emission source with fixed emission ratio, and iii) a constant background concentration. Although the measurements encompass almost exclusively elemental Hg whose anthropogenic emission is only a portion of the entire emission loading, and

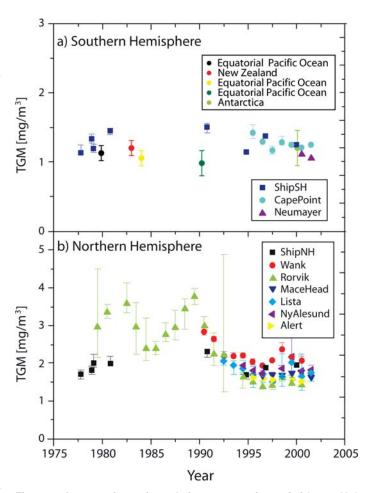


Figure 2. A comparison of trends in concentrations of airborne Hg° measured at several land-based monitoring stations and on ship cruises in the southern and Northern Hemispheres (also see text for additional data sources); adapted from Slemr et al (33).

emissions estimated from correlations with trace gases also include emissions of geologic and anthropogenic Hg from natural surfaces, these are promising approaches worthy of further investigation. For example, Hg emissions calculated from such ratios are in reasonable agreement with the estimated anthropogenic total Hg emissions for Asia (41).

### **Natural Emissions**

Mercury is emitted to the atmosphere from numerous sources, and current anthropogenic and natural sources are thought to contribute about equally to the global tropospheric pool. Gustin and Lindberg (10) suggest that early estimates of natural source strengths, such as background soil and geologic sources, are low. Other new studies also suggest that volcanic emissions may also have been underestimated (42). The assessment of truly natural Hg sources and their relative importance compared with direct anthropogenic emissions and emissions from natural surfaces is a fundamental problem in studying the global cycling of Hg. Natural emissions cannot readily be reduced or controlled, and, when deposited, Hg, whether from a natural or anthropogenic source, enters an environmental compartment, it is subject to the same transport and transformation processes as Hg from other sources.

# **Emissions from Natural Surfaces**

Approaches for measuring Hg° flux include controlled laboratory exposure chambers, field soil and foliage chambers, and micrometeorological methods (43). These methods operate across various spatial scales and have the ability to quantify bidirectional fluxes over land and water, but they can be subject to artifacts (44). Recent developments in analytical and flux technology (4, 45, 46) generated significant new data that influence the conventional wisdom regarding the global Hg cycle. For example, oxidized Hg (which exhibits a shorter lifetime), is readily reduced to Hg° after deposition to various surfaces (4, 47), giving it the ability to be rapidly emitted back to the atmosphere as a gas. New estimates of short-term surface emission rates measured with Hg isotopes suggest that on the order of 5-40% of deposition can be emitted soon after deposition, depending on the surface (22, 23). This rapid "redox recycling" gives Hg the appearance of exhibiting a longer lifetime in the atmosphere than it actually has, because all "sinks" are not permanent.

Wildfires have the potential to volatilize previously deposited Hg in terrestrial organic pools into the atmosphere, and several new studies are developing data from which global emission estimates are possible (48). Even when using the more conservative estimates (range,  $\sim$ 400-1300 T y $^{-1}$ ), this must be considered an important global source, perhaps the major source in the Southern Hemisphere. When considering the huge pools of anthropogenic Hg currently "stored" in surface soils (>500 000 T by some early estimates), land use and climate changes, as well as fire also have the known ability to mobilize some portion of these pools, both to air and water (49). For example, the "reservoir effect" increases Hg mobilization into biota after flooding of forests (50).

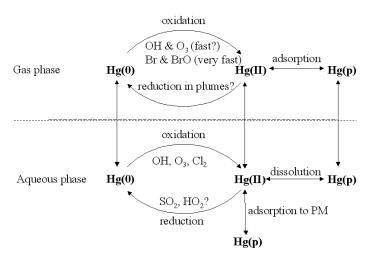
A similar situation exists for the oceans, where evasion is sensitive to altered climate and circulation patterns. Mercury evasion over water can be measured by using chambers, but it is more commonly estimated by using a thin-film model with measurements of dissolved gaseous Hg. However, our understanding of the evasion process limits the accuracy of the evasion models, especially under moderate or greater wind/wave conditions. New approaches should be developed to accurately extrapolate from measured small-scale fluxes in both oceanic and terrestrial systems. The experience of research communities studying the global cycles C, N, and S suggests that scaling is best done with models based on the mechanisms that control exchange over water, soil, and vegetation. More thorough studies of these mechanisms for Hg remain a major research need.

# THE ROLE OF CHEMICAL TRANSFORMATION MECHANISMS IN SOURCE ATTRIBUTION

#### **Background**

Because of its very low solubility, Hg° is removed slowly from the atmosphere via wet and dry deposition, whereas Hg(II) species (i.e., RGM) are removed rapidly because of their high solubility and reactivity with surfaces. Thus, chemical transformations between these 2 oxidation states directly affect the atmospheric lifetime of Hg: oxidation of Hg° to Hg(II) increases atmospheric deposition, whereas reduction of Hg(II) to Hg° decreases atmospheric deposition. It, therefore, is essential to understand the reduction/oxidation (redox) processes that govern the speciation of Hg in the atmosphere and the sorption of gaseous Hg species to particulate matter (PM), because gas/particle conversion also affects Hg deposition.

Our overall knowledge of the chemistry of atmospheric Hg today (51, 52) compared with a decade ago is depicted in Figure 3 (1, 53). Our knowledge has improved significantly, but major uncertainties remain, which affect our ability to predict source-receptor relations.



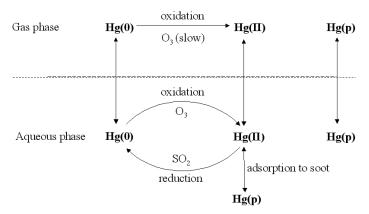


Figure 3. Evolution of knowledge of atmospheric Hg chemistry over the past decade: top, current (see text for details); bottom, former (1).

### Oxidation of Hg°

In 1994, the only major Hg° oxidation reactions that were identified were the gas-phase (54) and aqueous-phase (55) reactions with ozone (O<sub>3</sub>). The kinetics of those reactions led to a global chemical half-life of Hg° of about 1 y. Since then, several gas- and aqueous-phase reactions were identified that exhibit much faster oxidation kinetics, depending on the environmental conditions. New laboratory data on the gasphase  $O_3$  reaction suggested a faster kinetics (56), although it is possible that this fast kinetics results from heterogeneous reactions on the reactor vessel walls (57). Such heterogeneous reactions may also occur in the atmosphere (e.g., on particles and surfaces), but their effect on O<sub>3</sub> reaction kinetics is unknown. Major new gas-phase reactions have also been identified, including reactions with OH, Br, and BrO. The fast kinetics of the OH reaction reported by 2 laboratories would lead to a chemical half-life of Hg° of about 2 to 4 months (58, 59); however, theoretical calculations raise questions regarding the laboratory conditions, and this reaction may be significantly slower in the ambient atmosphere (57).

The oxidation of Hg° by halogens was investigated to explain the Hg depletion events observed in the Arctic (see below). The oxidation of Hg° by chlorine compounds was found to be slow, but the oxidation reactions with Br and BrO (and possibly other bromine species) suggested by several Arctic research teams were confirmed to be fast (60). Such reactions lead to a chemical half-life <1 d and can significantly affect the atmospheric residence time of Hg at the poles, possibly also in the MBL (6)

and in the upper troposphere, where those radicals are present in sufficient concentrations (61). Two new Hg° oxidation reactions in the aqueous phase have also been identified, including those with OH radicals (62, 63) and dissolved chlorine (Cl<sub>2</sub>) (64). The latter reaction could significantly affect Hg° oxidation in the MBL because of its fast kinetics.

# Reduction of Hg(II)

In 1994, only 1 major pathway (aqueous-phase reaction of Hg<sup>2+</sup> with dissolved SO<sub>2</sub>) was identified for the reduction Hg(II) to Hg° in the atmosphere (65). The kinetics of this reaction were revised (66, 67), and its importance is limited by the fact that the formation of other complexes, e.g., HgCl<sub>2</sub>, occurs preferentially. The aqueous-phase reaction of Hg(II) with HO<sub>2</sub> was proposed as a significant Hg(II) reduction pathway (68); however, the validity of this experimental result was proved incorrect (69). Evidence of measurable Hg(II) reduction in power plant plumes was obtained from Hg speciation measurements at ground-level sites downwind of power plants, from aircraft in power plant plumes, and from dilution chambers approximating plume dispersion at several power plants (70, 71). The exact mechanism leading to gaseous Hg(II) reduction is unknown and requires further investigation.

### Adsorption of Hg Species to Particulate Matter

The original concept of Hg(II) adsorbing to soot in cloud droplets was extended to adsorption of Hg(II) to PM in both the gas phase and the aqueous phase (72). In addition,  $Hg^{\circ}$  may adsorb to PM, and both  $Hg^{\circ}$  and Hg(II) may undergo heterogeneous reactions at the surface of particles (73). Large uncertainties remain regarding i) the partitioning of Hg species between the bulk gas/aqueous phase and PM, and ii) the kinetics of heterogeneous reactions.

### Polar Hg Depletion Events

Field measurements in the Arctic and the Antarctic during polar spring showed that airborne Hg° can be rapidly converted to Hg(II) (Fig. 4). These events coincide with O<sub>3</sub> depletion and the presence of halogen species, and new experimental evidence suggests that Br and BrO, which participate in O<sub>3</sub> depletion, lead to this oxidation of Hg°. The oxidation products involve Hg(II) and possibly unstable Hg(I) intermediates (74, 75), and these species rapidly deposit to snow. Some deposited Hg is reduced to Hg° and emitted back to the atmosphere; however, there is clear evidence of Hg deposition, and model calculations suggest that depletions could account for  $\sim 100-150 \text{ Mg y}^{-1}$  of Arctic deposition (4, 52, 76). Empirical reconstruction of atmospheric Hg fluxes with dated lake sediments from the North Slope of Alaska (Toolik Lake Field Station environs, 68°38' N, 149°38' W), suggests that these phenomena increased current deposition at Toolik by about 75% (77).

## Marine Boundary Layer

The chemistry of Hg may be affected in the MBL by the presence of sea salt halogens and deliquescent particles. In the presence of sunlight and low temperature, rapid oxidation of Hg° by halogen species may occur in the open ocean MBL leading to Hg(II) formation and deposition to the water surface (6, 11). Mercury can later be emitted again as Hg°, thereby leading to a dynamic exchange of Hg between the MBL and marine waters. In warm coastal waters such as off the coast of Florida, Hg(II) formation may not be as significant (78), possibly because the kinetics of Hg(II) formation via halogen chemistry is favored at lower temperatures. Therefore, Hg

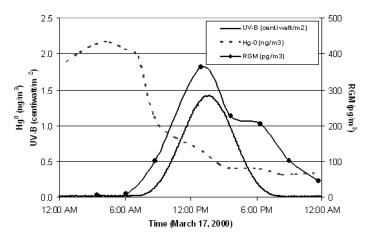


Figure 4. Time series of gaseous Hg species measured at Barrow, Alaska, during a mercury depletion event, illustrating how Hg° is rapidly converted to Hg(II) (RGM) during full sunlight (4).

chemistry within the MBL is likely to vary spatially and temporally, depending on meteorological and sea conditions.

# Upper Atmosphere

The chemical speciation of Hg differs in the free troposphere and lower stratosphere from that in the boundary layer, because of lower temperature, the lack of Hg(II) removal by dry deposition, and different concentrations of oxidants (e.g., halogen atoms and ozone in the stratosphere) in the upper atmosphere. For example, high concentrations of Hg(II) were observed in the free troposphere (79) and particulate-bound Hg(II) has been observed to dominate Hg speciation near the tropopause (61). Because the intermediate HgBr species tends to decompose back to Hg(0) as the temperature increases (75), the oxidation of Hg(0) to Hg(II) by Br is favored at the low temperature of the upper atmosphere; this could explain, in part, the high Hg(II) concentrations observed near the tropopause. Gas-to-particle conversion of Hg(II) may also be favored by low temperature, which would explain the observation of particulate-bound Hg(II) in the upper troposphere and lower stratosphere (61). Such Hg(II) present in the upper atmosphere could be removed via wet deposition during deep convective storms.

# Atmospheric Hg and Climate Change

Temporal variations in deposition and in the cycling of Hg between the atmosphere and ecosystems can result from changes in emissions of Hg, as well as of other atmospheric contaminants (e.g., NO<sub>x</sub>, SO<sub>2</sub>), and from climate change. Primary effects include increases in air and sea temperatures, wind speeds and variation in precipitation patterns, and secondary effects that are related to increases in O<sub>3</sub> concentration and aerosol loading, a decrease of sea ice cover in the Arctic, and changes in plant growth regimes. All these effects will influence the atmospheric residence time of Hg; its deposition; and, ultimately, its dynamics on local, regional, and global scales. This will lead to increases in the overall uncertainty in the assessment of ambient concentrations and deposition rates of Hg compounds (11).

# DEPOSITION MECHANISMS AND SOURCE ATTRIBUTION

# **Background**

One of the most critical measurements needed to understand the Hg biogeochemical cycle and to verify source attribution models is its rate of atmospheric deposition. The measurement

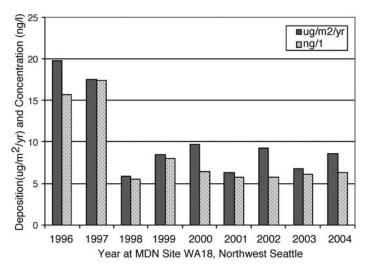


Figure 5. The closure of several medical waste incinerators in Northeast Seattle in 1998 was captured by the MDN WA18 site, where average deposition dropped from 18.7  $\pm$  1.6  $\mu g$  m $^{-2}$  y $^{-1}$  in 1996–1997 to 7.9  $\pm$  1.5  $\mu g$  m $^{-2}$  y $^{-1}$ . The trend analysis indicates that it is significant (p<.001) (107).

of Hg wet deposition is now straightforward, and accepted standardized methods are used by national (e.g., the US Mercury Deposition Network, in operation since about 1995) (29, 80) and regional networks (35, 81, 82). In contrast, the accurate measurement (and modeling) of Hg dry deposition is difficult and remains the most challenging gap in our understanding of fluxes.

### Wet Deposition

The global pool of atmospheric Hg is continually being depleted by wet deposition. Except for the polar regions, and possibly the MBL, the primary mechanisms for wet deposition are in-cloud oxidation of Hg° by  $O_3$ , and the gas-phase oxidation of Hg° by OH and  $O_3$  followed by cloud-droplet uptake. Particle-bound Hg also contributes to wet deposition through cloud-droplet activation and precipitation scavenging. Wet deposition rates can be enhanced close to major Hg sources by the direct cloud-droplet uptake of emitted Hg(II) and Hg<sub>p</sub> (35, 83). The dominant form of Hg in wet deposition is dissolved and particulate Hg(II). Methylmercury is commonly found in rain and snow at concentrations  $\sim 0.5-2.5\%$  of total Hg, with excursions of >10% for single events (32), and some investigators have argued that wet deposition could be an important source of methylmercury to certain ecosystems (84).

# **Dry Deposition**

Dry deposition by definition occurs continually except during periods of rainfall (typically,  $\sim 2-5\%$  of the time for the midlatitudes). Thus, Hg dry deposition is occurring up to 98% of the time and can be a significant input to aquatic, marine, and terrestrial ecosystems. Dry deposition of Hg occurs via two processes. One is the direct deposition of the gas-phase compounds Hg° and RGM and, to a lesser extent, deposition of atmospheric particles containing Hg. Vegetation covers a significant portion of the Earth's surface and is known to enhance dry deposition. The rate-limiting step for gas-phase Hg° dry deposition to plants is stomatal uptake (85). However, for RGM, which has a high sticking coefficient, the rate-limiting step is the turbulent transport of gases to the leaf surface (this would also hold for gaseous dimethylmercury). For Hg<sub>p</sub>, impaction and sedimentation are the controlling mechanisms. All of these processes are challenging, both to measure and model, and they depend on meteorological phenomena, such as temperature, surface wetness, and wind speed, as well as surface geomorphology. Considerable work remains to be done to accurately quantify Hg fluxes over plant canopies, especially because they can also emit Hg° (86).

#### **Unique Environments**

New data suggest that local atmospheric conditions lead to enhanced deposition in several unique ecosystems. Enhanced polar springtime deposition to snow is driven by the reactive halogen cycle (87, 88). Some of the deposited Hg is emitted again during snowbelt, and some remains in runoff (4, 32, 89). In the MBL, observations and new models indicate fast in situ photochemical production of RGM (6, 11), which may lead to enhanced deposition in coastal and estuarine areas (12). In urban areas, where there are abundant Hg-containing particles generated by mobile and industrial sources, both wet and dry Hg deposition rates can be dominated by Hg<sub>p</sub> removal (90, 91). Finally, based on a few direct measurements, but significant research on other atmospheric constituents, montane ecosystems receiving direct cloud-water deposition will likely exhibit enhanced Hg loading relative to nearby lower elevation sites (18, 92, 93). These observations suggest that gradients in total Hg deposition may be greater than perhaps previously understood.

# Measurement Methods and Uncertainty

Wet Deposition. Four key components are required for accurate Hg wet-deposition measurements: i) a trace-clean sample train with an HCl preservative in the collection bottle, ii) a temperature-controlled collector with an automated rain sensor, iii) a rain gauge to verify the rainfall depth collected, and iv) a cold-vapor atomic fluorescence spectrometer system to measure the Hg concentration (80, 82, 94). Manual event-based Hg wet-deposition sampling is also possible for intensive studies (83). When comparing results of the analysis of the same sample by qualified independent laboratories, the uncertainty is typically less than 10% (e.g., co-located sites in the National Atmospheric Deposition Program (NADP) MDN showed median absolute differences in Hg wet-deposition rates of 6–14% (95). Measured wet-deposition rates are not likely a major factor in the uncertainty in source attribution analyses.

Dry Deposition. Unlike wet deposition, where the flux occurs over a short period at relatively high and easily detectable rates, dry deposition occurs over much longer periods at relatively low rates. Further complicating the development of measurement methods is the fact that there are at least 3 distinct atmospheric species of Hg that contribute to dry deposition, particulate-bound (Hg<sub>p</sub>), RGM, and Hg°. Not only do these 3 species have different chemical and physical properties that affect their dry deposition rates, they are also present at <1 ppt (Hg°  $\sim 5 \times 10^6$  molec cm<sup>-3</sup>, and Hg<sub>p</sub> or RGM  $\sim 5 \times 10^4$  molec cm<sup>-3</sup>). Finally, once dry deposited, Hg may be emitted again in the same or a different chemical form (22, 96, 97), which further increases the measurement challenge when considering the sample integration time and frequency.

There are 3 methodologies for the estimation of Hg dry-deposition rates. Each carries unique advantages, yet also exhibits critical limitations that are important to understand but are too numerous to list [see the review by Hicks et al. (98)]. The first methodology is termed "direct" and includes surrogate surfaces, dew fall, litterfall (LF), throughfall (TF), and subtracting wet-only deposition from bulk deposition (78, 99–101). The second methodology is "inferential" and uses Hg species air concentration and meteorological measurements to model dry-

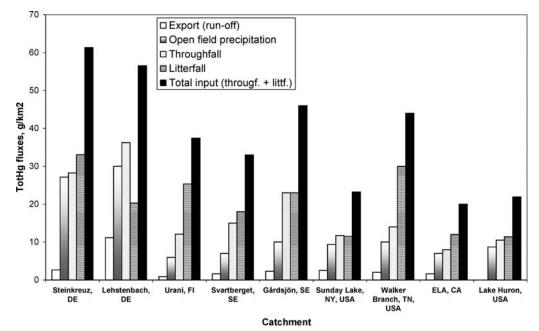


Figure 6. Annual input and output of total mercury in 9 forested catchments. The black bar is the total input estimated from the sum of LF + TF. Dry deposition can be estimated as the difference between the estimated total input (black bars) minus the measured open field precipitation (gray bars). Compiled by Munthe et al. (118) from published studies in Sweden, Germany, Finland, the United States, and Canada.

deposition rates (85, 102). The third approach is "micrometeorological" and includes gradient, modified Bowen ratio and relaxed eddy accumulation methods (46, 96, 103, 104). These methods must still be considered as experimental when applied to Hg, and flux validation is a major research need.

#### **Observations and Trends**

Wet Deposition. The atmospheric Hg record in Sweden is of sufficient quality and length to provide the clearest example on a regional scale of the link between anthropogenic emission reduction and decreasing air concentration and deposition. The rapid Hg emission reduction in northern Europe, because of the economic and political changes occurring in the early 1990s, resulted in ~40% decrease in Hg wet deposition for southern Sweden, as reflected by decreasing air concentrations, wetdeposition rates, and sediment core trends (35).

Over the last decade, North America has the most extensive measurements of Hg in wet deposition, primarily from the MDN, Canadian Atmospheric Mercury Measurement Network, and smaller research networks (29, 81, 82, 105, 106). Two sites with about a decade of precipitation data showed the following: no trend at Underhill, Vermont (1993–2003) (81) but significant decreases in wet deposition of Hg in Seattle (1996–2004) (107), coincident with decreasing emissions from local waste incineration sources (Fig. 5). As of 2006, the MDN has 93 sites in operation, with 48 operating for ≥5 y. With the advent of new Hg air-emission regulations in Canada and the United States, the MDN represents a means to measure the efficacy of future regulatory changes. This will be especially true with the recent addition of MDN sites in predicted source-influenced locations, including several with event-based sampling.

Dry Deposition. There are few measurements of Hg dry deposition in the literature (101, 108, 109), and the only large-scale estimates of Hg dry deposition come from regional and atmospheric models (110–113). Direct measurements of Hg° dry deposition generally come from studies of Hg° emission from terrestrial landscapes (96, 114), most often at very low rates at night or under conditions of elevated Hg° concentrations in laboratory studies (86). The limited field studies and modeling of the stomatal uptake suggest that foliar uptake of Hg° is characterized by deposition velocities ( $V_d$ ) on the order of 0.01–0.05 cm s<sup>-1</sup> (85, 103). Although these values suggest a slow uptake, the concentration of Hg° is large enough relative to

other Hg species (generally representing >95% of total airborne Hg) that dry deposition of Hg° can be significant.

Complicating matters is the fact that the exchange of Hg° in vegetation is bidirectional, with Hg° exhibiting a compensation point, similar to the behavior of ammonia in green plants (86), and some have argued that there is no net accumulation of Hg with this process. However, laboratory studies clearly indicate that exposure of vegetation to elevated levels of Hg° results in a net accumulation of Hg in plant tissue (115).

Using measured values of  $V_d$ , estimates of dry deposition suggest that foliar uptake of  $Hg^\circ$  (if retained and not emitted again) would rival or surpass wet deposition even at nearbackground concentrations (101). Though rarely measured in direct deposition studies, RGM and  $Hg_p$  are readily dry deposited, further adding to the dry flux. Reactive gaseous Hg is especially important, because of its solubility, and the few direct measurements published suggest a high dry-deposition velocity, similar to nitric acid vapor (>1.0 cm s<sup>-1</sup>) (104, 116), whereas the  $V_d$  for  $Hg_p$  is only marginally larger than that of  $Hg^\circ$ , suggesting generally low dry-deposition fluxes.

There are no long-term measurements of both wet and dry deposition for direct comparison. However, if one accepts the premise that LF and net TF (NTF; the flux in TF minus that in rain) reflect the net dry deposition of Hg (25, 94, 100, 117), then some crude comparisons can be made. Munthe et al. (118) compiled measurements of ecosystem fluxes of Hg at watersheds in Europe and the United States that operated for >1 y. In every case, the estimates of dry deposition from LF + NTFwere  $\geq$  fluxes of total Hg in wet deposition (Fig. 6). Clearly, there is a significant need to develop accepted methods to measure dry deposition and to carry out long-term intercomparison studies with all methods at sites with ongoing wetdeposition measurements. These would be especially valuable at locations with a history of wet-deposition data, such as at the US NADP MDN sites. Without these data and a better understanding of dry-deposition mechanisms, we are missing a major component of the source attribution puzzle.

# MODELING ATMOSPHERIC TRANSPORT AND ATMOSPHERIC MERCURY SOURCE-RECEPTOR RELATIONS

Atmospheric Hg simulation and source attribution models that operate on a wide range of spatial scales were developed by various research organizations (110, 112, 113, 119-124). Localscale air-quality models (e.g., ISC-3) do not generally treat slower chemical reactions, such as those known to affect Hg but instead focus on the physical dispersion characteristics of exhaust plumes (125). For applications involving Hg, they usually simulate transport and deposition based on the chemical and physical forms of the Hg as emitted from the sources being studied (126). However, some local-scale models were developed that include chemical transformation of Hg (e.g., ROME, TRUE) (127, 128). Models capable of simulating Hg on regional and global scales (e.g., CMAQ, TEAM, GRAHM, HYSPLIT, ADOM) treat chemical and physical transformations, in addition to transport and deposition (52). As noted previously, advances in computing equipment and technology allowed the development of models treating chemical and physical processes with much greater detail. Multiscale airquality models are now capable of simulating atmospheric flows throughout the troposphere (0-15 km height), with horizontal resolutions as fine as only a few kilometers for continental-sized domains, or resolutions of tens to hundreds of kilometers over global domains. These models are also capable of simulating time periods of 1 y or more with hourly resolution.

Regional-scale models are dependent on accurate representations of the air concentrations of the various forms of Hg at their lateral boundaries, along with similar estimates of the concentration of important Hg reactants, like ozone and hydroxyl radical. Most models assume no transfer of air or pollutants across the top boundary, if that boundary is near the top of the troposphere. These lateral boundary conditions are sometimes defined to be variable in time and are derived from global-scale model simulations (124, 129). Otherwise, estimates of the average concentrations over time are used (e.g., monthly, seasonal). In the past, these boundary conditions for Hg concentrations were often held constant in the vertical dimension but that is changing now that important vertical gradients in the various species of Hg were observed (79). Other critical inputs of such models include emissions and meteorology. Uncertainties in those inputs are reflected in the model simulation results and it, therefore, is essential to minimize those input uncertainties.

Receptor modeling techniques also were applied to Hg (40, 130). Those techniques use ambient concentration data for several chemical species (i.e., Hg and other gases) to identify the relative contributions of various source categories (some techniques assume typical chemical profiles for selected source categories, whereas others identify those chemical profiles from the raw data). Receptor modeling techniques are sometimes combined with meteorological information to construct backtrajectories and to complement the source category information with geographical information (131). Thus, better identification of possible source contributions can be obtained. Receptor modeling techniques are based on the principle of mass conservation and do not account for chemical transformation. They are most useful to ensure that all possible sources were included in the emission inventory and to corroborate the results of the regional-scale models described above. The combination of various modeling techniques can bring some valuable "weight of evidence" for source (or source region) attribution.

# POLICY RELEVANCE AND THE ISSUE OF UNCERTAINTY IN SOURCE ATTRIBUTION

The question of source attribution is central to the development of control policy for environmental Hg by any authority. Without an understanding of the sources responsible for an observed Hg deposition, it is impossible to develop a costeffective emission control policy to reduce that flux. A critical element of our question is the term "with confidence." Our scientific understanding of any environmental process is never absolute and is rarely complete. Environmental protection policy is almost always developed with some level of inherent uncertainty and political controversy. Environmental Hg control policy is no exception.

When considering the key question in a positive light, there are indeed some locations where we can say "with confidence" that atmospheric Hg deposition is predominately from local sources or predominately from the global pool. It is well known that some forms of atmospheric Hg are rapidly deposited by both wet and dry processes, and emissions of these forms of Hg, especially near ground level, are responsible for a large portion of the observed Hg deposition in the surrounding area. These more reactive forms of Hg (e.g., RGM and some Hgp) are usually deposited from the atmosphere before they can travel long distances. However, there are special atmospheric conditions under which they can travel longer distances. Therefore, the existence of reactive Hg in a particular air sample does not necessarily indicate the existence of a local emission source. Significant air concentrations and deposition of reactive Hg can also be the result of atmospheric chemical reactions involving less reactive forms of Hg transported from distant sources (e.g., elemental Hg). In remote locations far removed from emission sources of reactive Hg, we can conclude with confidence that this latter process is primarily responsible for the observed deposition. In this case, any significant reduction of Hg deposition would have to come from global-scale Hg emission reductions and/or a reduction in the oxidation potential of the atmosphere at that remote location.

When regarding the differentiation between natural and anthropogenic sources, it is generally accepted that reactive Hg emissions arise primarily from anthropogenic sources. Natural additions to the Hg cycle and emissions of previously deposited Hg that facilitate the cycle are primarily in the less-reactive elemental form (some important exceptions may exist). Therefore, undisturbed natural sources of atmospheric Hg seldom have a localized impact, and their effects occur mostly on the global scale in concert with the atmospheric chemical reactions mentioned above. The same is true for the large-scale surface emission of Hg, which has both a natural and an anthropogenic component. A differentiation between these 2 components of Hg recycling is necessary to accurately assess the overall importance of natural *versus* anthropogenic sources, but this differentiation is generally difficult.

We can say with confidence that elemental Hg is more inert and can be transported globally and that oxidized Hg compounds are more reactive and travel much shorter distances before depositing. However, there remains considerable uncertainty regarding the chemistry and reaction rates that govern the oxidation state of atmospheric Hg. There is also some uncertainty about the rate at which emissions of reactive Hg deposit and the distance at which they contribute to the total deposition flux. These uncertainties in rates reduce the confidence with which we can assess the contribution of anthropogenic sources on the intermediate, regional scale. For example, more rapid oxidation of elemental Hg, either in air or in atmospheric waters, increases the relative importance of natural and anthropogenic emissions of elemental Hg on the global scale to the Hg deposition at any given location. More rapid deposition of emitted reactive Hg decreases the distance over which these emissions travel and influence total deposition flux. The assumption of rapid Hg oxidation and rapid deposition of reactive Hg emissions is illustrated in Figure 7 (Hypothetical Case 1). If the opposite were true, slower Hg oxidation and slower deposition of reactive Hg emissions, this

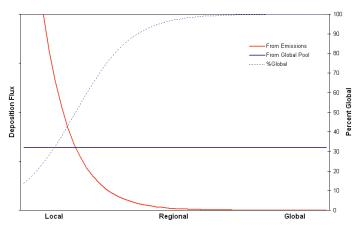


Figure 7. Illustration of Hypothetical Case 1: Rapid atmospheric oxidation of mercury and rapid deposition of reactive mercury emissions. Note that the percentage of deposition from global influences is high at the regional scale of transport from anthropogenic sources. Transport scale = X axis.

would result in a quite different result, as shown in Figure 8 (Hypothetical Case 2). In this hypothetical case, more of the reactive Hg that dominates the deposition flux must come directly from emission sources rather than from atmospheric oxidation of Hg°. Without a confident understanding of atmospheric Hg chemical kinetics and Hg deposition processes, assessment of the relative importance of the intermediate, regional-scale sources is very difficult.

Another issue that must be considered by environmental policy makers is the expected time scale for decreases in atmospheric Hg deposition brought about by proposed regulatory action. Here again, uncertainty about atmospheric Hg chemical kinetics makes a confident assessment difficult. We know that the global emission flux of Hg to the atmosphere must roughly balance with the global deposition flux, because the global-average Hg burden in air is observed to be quite stable, at least on the generally accepted time scales of atmospheric Hg cycling. More rapid oxidation of atmospheric Hg implies a generally higher total deposition flux that must be balanced by the sum of all anthropogenic emissions and emissions from natural surfaces.

Although we have a relatively good understanding of primary anthropogenic emissions, this is not the case for natural and recycled (Hg emitted after being deposited) Hg emissions. Assuming vigorous atmospheric oxidation of Hg implies that vigorous emissions from natural surfaces must be compensating. In this case, reducing or even eliminating anthropogenic emissions of Hg would have a smaller than expected effect on the total emission flux. Significant reductions in deposition would not occur until a commensurate fraction of the Hg now involved in the global-scale cycle is somehow sequestered (e.g., in geologic formations, much as it was before human industrialization). However, if atmospheric oxidation of Hg is slow, then more of the observed deposition flux must be coming from anthropogenic emissions of reactive Hg. In this case, reductions in anthropogenic emissions of Hg would lead to a more rapid decrease in the total Hg deposition flux. The importance of resolving these issues for policy development is clear. Their associated uncertainties critically impact our ability to predict the outcome of any proposed emission-control strategies.

# **SUMMARY AND CONCLUSIONS**

During our synthesis of progress in the last decade, the panel altered its opinion on the question of source attribution. Initially, the panel was divided among "yes," "no" (we cannot

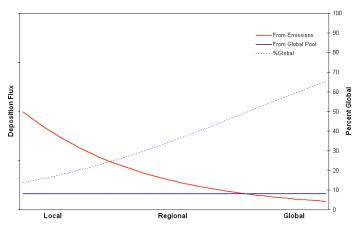


Figure 8. Illustration of Hypothetical Case 2: Slow atmospheric oxidation of mercury and slow deposition of reactive mercury emissions. Note that the percentage of deposition from global influences is low at the regional scale of transport from anthropogenic sources. Transport scale = X axis.

yet attribute sources at any location) and "maybe." By the end of our synthesis, the panel agreed that the answer is a "qualified yes." The qualification is strongly dependent upon what level of uncertainty we can ultimately accept in our answer. We agreed that the uncertainty is strongly dependent upon scale and that our question as stated is answerable with greater confidence both very near and very far (remote) from major point sources (if we accept the "global pool" as a recognizable "source"). Unfortunately, many regions of interest (from an ecosystemexposure standpoint) lie in between, where source attribution carries the greatest degree of uncertainty. This situation will improve with a better understanding of atmospheric Hg chemical kinetics and deposition processes. The panel also agreed that all aspects of predicted climate changes have the potential to affect the Hg cycle in ways that will increase the uncertainty of source attribution.

The panel felt that answers are forthcoming from the two primary approaches: direct measurements and models, both of which are subject to uncertainty. Application of measurement approaches by using isotopic signatures and tracers of convenience (e.g., trace metals, carbon monoxide) require intensive high-resolution sampling efforts but hold promise as analytical technology improves. Although these approaches are typically applied to atmospheric concentrations, they may be adapted to provide data on source attribution for both wet and dry deposition, and they are most likely to succeed close to well-characterized sources.

The modeling "frameworks" for simulating pollutant transport, transformation, and deposition are quite mature and ready to apply for Hg, if we knew the values of the required modeling parameters (e.g., chemical kinetics rates). The models are there, but their accuracy is limited. The ability to determine the accuracy of current models is severely limited by the lack of dry deposition measurements; uncertainties in the altitudinal distributions of Hg species; and uncertainties in atmospheric, especially heterogeneous, reaction rates, emission Hg speciation, Hg emission rates in developing nations, and model parameterizations for dry deposition and meteorology.

#### **Significant Advances**

The panel noted several important advances in our understanding of atmospheric Hg over the past decade that have important implications for the question of source attribution. These include:

 An understanding of the broad uniformity of Hg deposition changes in remote areas (3 ± 1× increase);

- improved laboratory data on reaction kinetics and new field measurements, indicating that fast oxidation of Hg° is occurring in certain environments (e.g., seasonally at the Poles, in the MBL, and in the upper troposphere);
- improved knowledge of the lifetime of Hg°, which is not a fixed value but may vary significantly with season, latitude, and ambient concentration of atmospheric oxidants;
- widespread availability of automated instrumentation for measuring atmospheric concentrations, speciation, and surface fluxes;
- improved modeling at local, regional, and global scales;
- establishment of large-scale national Hg wet-deposition networks: and
- development of methods for accurately quantifying the isotopic signature of Hg.

#### **Research Needs**

The panel also noted the importance of further research on several fronts:

- The effects of all aspects of climate change, including wildfire, on the atmospheric Hg cycle must be understood, because this phenomenon could be the primary factor influencing the future distribution of Hg on global and regional scales;
- improved understanding of the role of halogen and OH radical chemistry involving atmospheric Hg°;
- improved measurement and modeling of the 2 largest global fluxes: Hg dry deposition and evasion across the air-water interface (especially in marine systems);
- a global Hg monitoring network is needed to assess longterm changes in atmospheric Hg concentrations and wet + dry deposition;
- an assessment of the magnitude of change in the oceanic Hg reservoir since pre-industrial times, especially in the surface ocean (0–100 m);
- an accurate determination of whether Hg is currently increasing or decreasing in the biogeochemically active reservoirs at the Earth's surface;
- a better understanding of anthropogenic Hg emissions from developing nations is needed to improve the accuracy of global Hg cycling models, and
- accurate scaling-up of air/surface exchange of Hg is not possible from small-scale field measurements alone but must also rely on large-scale modeling, which requires an improved understanding of the physical and biological mechanisms that influence these processes.

#### **Conclusions**

Finally, the major conclusions of our synthesis include the following:

Long-term Anthropogenic Changes

- Deposition, even at the most remote locations, contains a significant fraction of anthropogenic Hg.
- We are confident of the overall global increase in Hg deposition since the Industrial Revolution (by a factor of  $3 \pm 1$ ).
- It is possible that the global cycling of Hg has been impacted not only by anthropogenic emissions but also by increases in the atmospheric ozone concentration since the Industrial Revolution.

# Current Emission and Deposition Trends

There has been no discernible net change in the size of the atmospheric pool of Hg in the Northern Hemisphere since the mid-1970s.

- North American and European emissions are decreasing, whereas those in Asia and Africa are increasing, but the latter changes are less well constrained.
- Decreases in local emissions have resulted in decreases in near-field deposition.

# Chemical Transformations and Cycling

- There have been important developments in analytical and sampling methodology, which provide a much clearer picture of atmospheric Hg species behavior.
- Hg fluxes by dry deposition, terrestrial surface emission, and ocean evasion are globally significant but represent important gaps in measurements, data, and understanding.
- New understanding of Hg cycling in the MBL, and much more rapid cycling in the atmosphere (fast chemistry leading to a more heterogeneous atmosphere than previously imagined), is making modeling results more uncertain.
- The relative importance of Hg redox chemistry varies dramatically in space and time, and uncertainties in those redox reactions and physical transformations significantly impact the ability to develop source/receptor relations.

#### Modeling and Uncertainty

- There is a large discrepancy between progress made in measurement technology and the development of accurate global-emission inventories.
- Higher-resolution emission estimates would facilitate improved model verification.
- Hg isotope signatures and tracers of convenience hold promise for source attribution, particularly at the local scale.
- The uncertainty associated with current models must be relayed to and understood by policy makers.

### The Bottom Line

The answer to "can we attribute sources to Hg deposition?" is a qualified "yes."

#### **References and Notes**

- 1. Expert Panel on Mercury Atmospheric Processes. 1994. Mercury Atmospheric Processes: A Synthesis Report. Workshop Proceedings. September 1994. EPRI/TR-104214, Tampa, Florida. 23 pp. Mason, R.P., Fitzgerald, W.F. and Morel, F.M.M. 1994. The biogeochemical cycling
- of elemental mercury: anthropogenic influences. Geochim. Cosmochim. Acta. 58,
- Schroeder, W.H., Anlauf, K.G., Barrie, L.A., Lu, J.Y., Steffen, A., Schneeberger, D.R. and Berg, T. 1998. Arctic springtime depletion of mercury. *Nature. 394*, 31–32. Lindberg, S.E., Brooks, S., Lin, C.-J., Scott, K.J., Landis, M.S., Stevens, R.K., Goodsite, M. and Richter, A. 2002. Dynamic oxidation of gaseous mercury in the Arctic troposphere at polar sunrise. *Environ. Sci. Technol. 36*, 1245–1256. Temme, C., Einax, J.W., Ebinghaus, R. and Schroeder, W.H. 2003. Measurements of
- Temme, C., Einax, J.W., Ebinghaus, R. and Schroeder, W.H. 2003. Measurements of atmospheric mercury species at a coastal site in the Antarctic and over the south Atlantic Ocean during polar summer. *Environ. Sci. Technol. 37*, 2–31.

  Laurier, F.J.G., Mason, R.P., Whalin, L. and Kato, S. 2003. Reactive gaseous mercury formation in the North Pacific Ocean's marine boundary layer: A potential role of halogen chemistry. *J. Geophys. Res. 108*, (D17): 4529, doi:10.1029/2003JD003625.

  Mason, R. P. and Sheu, G.-R. 2002. Role of the ocean in the global mercury cycle. *Global Biogeochem. Cycles 16*, (4): 1093, doi:10.1029/2001GB001440.

  Pacyna, E.G. and Pacyna, J.M. 2002. Global emission of mercury from anthropogenic suppose in 1005. *Wester Air Sci. Behlus, 127*, 40, 65.
- sources in 1995. Water Air Soil Pollut. 137, 49–65.
  Pacyna, E., Pacyna, J.M., Steenhuisen, F. and Wilson, S.J. 2000. Global anthropogenic
- Gustin, M.S. and Lindberg, S. 2005. Terrestrial Hg fluxes: is the net exchange up, down, or neither? In: Dynamics of Mercury Pollution on Regional and Global Scales: Atmospheric Processes and Human Exposure Around the World: 2005. Pirrone, N. and
- Mahaffey, K. (eds). Springer Publisher, Norwell, Mass, pp. 241–261. Hedgecock, I.M. and Pirrone, N. 2004. Chasing quicksilver: modeling the atmospheric lifetime of Hg\*(g) in the marine boundary layer at various latitudes. *Environ. Sci Technol.* 38, 69–76.
- Mason, R.P. and Sheu, G.-R. 2002. Role of the ocean in the global mercury cycle. *Glob. Biogeochem. Cycles 16*, 093, 10.1029/2001GB001440.
- Fitzgerald, W.F., Engstrom, D.R., Mason, R.P. and Nater, E.A. 1998. The case for atmospheric mercury contamination in remote areas. *Environ. Sci. Technol.* 32, 1–7.

- atmospheric mercury contamination in remote areas. Environ. Sci. Technol. 32, 1–1. Engstrom, D.R. and Swain, E.B. 1997. Recent declines in atmospheric mercury deposition in the upper Midwest. Environ. Sci. Technol. 312, 60–67.

  Bindler, R., Renberg, I., Appleby, P.G., Anderson, N.J. and Rose, N.L. 2001. Mercury accumulation rates and spatial patterns in lake sediments from west Greenland: a coast to ice margin transect. Environ. Sci. Technol. 35, 736–741.

  Biester, H., Kilian, R., Franzen, C., Woda, C., Mangini, A. and Schöler, H.F. 2002. Elevated mercury accumulation in a peat bog of the Magellanic Moorlands, Chile (53°S)—An anthropogenic signal from the Southern Hemisphere. Earth Planet. Sci. Lett. 201, 609–620 Lett. 201, 609-620.
- Lett. 201, 609–620. Lamborg, C.H., Fitzgerald, W.F., Damman, A.W.H., Benoit, J.M., Balcom, P.H. and Engstrom, D.R. 2002. Modern and historic atmospheric mercury fluxes in both hemispheres: global and regional mercury cycling implications. *Glob. Biogeochem. Cycles* 16, 104, doi:10.1029/2001GB1847.

- Schuster, P.F., Krabbenhoft, D.P., Naftz, D.L., Cecil, L.D., Olson, M.L., Dewild, J.F., Susong, D.D., Green, J.R. et al. 2002. Atmospheric mercury deposition during the last
- 270 years: a glacial ice core record of natural and anthropogenic sources. *Environ. Sci. Technol. 36*, 303–310.

  Bindler, R. 2003. Estimating the natural background atmospheric deposition rate of mercury utilizing ombrotrophic bogs in southern Sweden. *Environ. Sci. Technol.* 19
- Roos-Barraclough, F. and Shotyk, W. 2003. Millennial-scale records of atmospheric mercury deposition obtained from ombrotrophic and minerotrophic peatlands in the Swiss Jura Mountains. *Environ. Sci. Technol. 37*, 35-44.
- Swiss dua Mountains. Environ. Sci. Technol. 37, 33–44.

  Zhang, H. and Lindberg, S.E. 1999. Processes influencing the emission of mercury from soils: a conceptual model. J. Geophys. Res. 04, 21889–21896.

  Hintelmann, H., Harris, R., Heyes, A., Hurley, J.P., Kelly, C.A., Krabbenhoft, D.P., Lindberg, S., Rudd, J.W.M. et al. 2002. The reactivity and mobility of new and old mercury deposition in a Boreal forest ecosystem during the first year of the METAALICUS study. Environ. Sci. Technol. 36, 5034–5040.
- Amyot, M., Southworth, G., Lindberg, S.E., Hintelmann, H., Lalonde, J.D., Ogrinc, N., Poulain, A.J. and Sandilands, K.A. 2004. Formation and evasion of dissolved gaseous mercury in large enclosures amended with <sup>200</sup>HgCl. *Atmospheric Environment*. *38*, *26*, 4279–4289.
- Ericksen, J., Gustin, M., Lindberg, S., Olund, S. and Krabbenhoft, D. 2005. Assessing the potential for re-emission of mercury deposited in precipitation from arid soils using stable isotopes. *Environmental Science and Technology 39*, 8001–8007.

  Munthe, J., Hultberg, H., Lee, Y.-H., Parkman, H., Iverfeldt, Å. and Renberg, I. 1995.
- Trends of mercury and methylmercury in deposition, run-off water and sediments in relation to experimental manipulations and acidification. Water Air Soil Pollut. 85,
- 743–748. Bindler, R., Olofsson, C., Renberg, I. and Frech, W. 2001. Temporal trends in mercury accumulation in lake sediments in Sweden. *Water, Air Soil Pollut. Focus 1*, 43–55. Kamman, N.C. and Engstrom, D.R. 2002. Historical and present fluxes of mercury to Vermont and New Hampshire lakes inferred from 210Pb dated sediment cores. *Atmos.*
- Environ. 36, 599-609.

  Mason, R.P. and Gill, G.A. 2005. Mercury in the marine environment. In: Mercury Sources, Measurements, Cycles, and Effects, Short Course Series Vol. 34. Parsons, M.B. and Percival, J.B. (eds). Mineralogical Association of Canada, Halifax, Nova Scotia, 179-216
- pp. 179–216.

  NADP-MDN (National Atmospheric Deposition Program-Mercury Deposition Network). 2006. Mercury Deposition Network Public Database, http://nadp.sws.uiuc.edu/mdn, (NRSP-3), NADP Program Office, Illinois State Water Survey,
- Champaign, Ill. Ebinghaus, R., Kock, H.H., Coggins, A.M., Spain, T.G., Jennings, S.G. and Temme, C. 2002. Long-term measurements of atmospheric mercury at Mace Head, Irish west coast between 1995 and 2001. Atmos. Environ. 36, 5267–5276.

- coast between 1995 and 2001. Atmos. Environ. 36, 5267–5276. Lindberg, S.E., Southworth, G., Prestbo, E.M., Wallschläger, D., Bogle, M. A. and Price, J. 2005. Gaseous methyl- and inorganic mercury in landfill gas from landfills in Florida, Minnesota, and California. Atmos. Environ. 39, 249–258. St. Louis, V.L., Sharp, M.J., Steffen, A., May, A., Barker, J., Kirk, J.A., Kelly, D.J.A., Arnott, S.E. et al. 2005. Some sources and sinks of monomethyl and inorganic mercury on Ellesmere Island in the Canadian High Arctic. Environ. Sci. Technol. 39, 2686–2701. Slemr, F., Brunke, E., Ebinghaus, R., Temme, C., Munthe, J., Wängberg, I., Schroeder, W., Steffen, A. et al. 2003. Worldwide trend of atmospheric mercury since 1977. Geophys. Res. Lett. 30, 1516, doi:10.1029/2003GL016954.
- Geophys. Res. Lett. 30, 1516, doi:10.1029/2003GL016954.

  Pirrone, N., Keeler, G.J. and Nriagu, J.O. 1996. Regional differences in worldwide emissions of mercury to the atmosphere. Atmos. Environ. 30, 2981–2987.

  Munthe, J., Kindbom, K., Kruger, O., Peterson, G., Pacyna, J. and Iverfeldt, Å. 2001.

  Examining source-receptor relationships for mercury in Scandinavia. Water Air Soil
- Pollut. Focus I, 99–110. Fitzgerald, W.F., Gill, G.A. and Kim, J.P. 1984. An equatorial Pacific Ocean source of
- Fitzgerald, W.F. 1986. Cycling of mercury between the atmosphere and ocean. In: *The Role of Air-Sea Exchange in Geochemical Cycling*. Buat-Menard, P. (ed). NATO Advance Study Institute Publication. Reidel, Dordrecht, The Netherlands, pp. 363–
- Kim, J.P. and Fitzgerald, W.F. 1986. Sea-air partitioning of mercury in the equatorial Pacific Ocean. *Science 231*, 1131–1133.
  Foucher, D. and Hintelmann, H. 2006. High precision measurement of mercury isotope
- 39 ratios in sediments using cold-vapor generation multi-collector inductively coupled plasma mass spectrometry. *J. Anal. Bioanal. Chem.* 384, 1470–1478.
- Graney, J.R., Dvonch, J.T. and Keeler, G.J. 2004. Use of multi-element tracers to source apportion mercury in south Florida aerosols. *Atmos. Environ. 38*, 1715–1726. Jaffe, D., Prestbo, E., Swartzendruber, P., Weiss-Penzias, P., Kato, S., Takami, A
- Hatakeyama, S. and Kajii, Y. 2005. Export of mercury from Asia. Atmos. Environ. 39,
- 9029–9038. Pyle, D.M. and Mather, T.A. 2003. The importance of volcanic emissions for the global atmospheric mercury cycle. *Atmos. Environ.* 37, 5115–5124. Gustin, M-S., Lindberg, S.E., Casimir, A., Ebinghaus, R., Edwards, G., Fitzgerald, C., Kemp, J., Kock, H.H. et al. 1999. The Nevada STORMS Project: measurement of mercury emissions from naturally enriched surfaces. J. Geophys. Res. 104, 21831-
- Zhaqu. H., Lindberg, S.E., Barnett, M.O., Vette, A.F. and Gustin, M.S. 2002. Dynamic flux chamber measurement of gaseous mercury emission fluxes over soils, part 1: simulation of gaseous mercury emissions from soils measured with dynamic flux chambers using a two-resistance exchange interface model. Atmos. Environ. 36, 35–46. Landis, M.S., Stevens, R.K., Schaedlich, F. and Prestbo, E.M. 2002. Development and characterization of an denuder methodology for the measurement of inorganic reactive gaseous mercury in ambient air. Environ. Sci. Technol. 36, 3000–3009. Cobos, D.R., Baker, J.M. and Nater, E.A. 2002. Conditional sampling for measuring mercury vapor fluxes. Atmos. Environ. 36, 4309–4321. Lalonde, J.D., Poulain, A.J. and Amyot, M. 2002. The role of mercury redox reactions in snow on snow-to-air mercury transfer. Environ. Sci. Technol. 36, 174–178. Friedli, H.R., Radke, L.F., Lu, J.Y., Banic, C.M., Leaitch, W.R. and MacPherson, J.I. 2003. Mercury emissions from burning of biomass from temperate North American forests: laboratory and airborne measurements. Atmos. Environ. 37, 253–267. Grigal, D.F. 2002. Inputs and outputs of mercury from terrestrial watersheds: a review. Environ. Rev. 10, 39.

- 47.

- Grigal, D.F. 2002. Inputs and outputs of mercury from terrestrial watersheas. a review. Environ. Rev. 10, 39.

  St. Louis, V., Rudd, J., Kelly, C., Bodaly, D., Paterson, M., Beaty, K., Heslein, R., Heyes, A. et al. 2004. The rise and fall of mercury methylation in an experimental reservoir. Environ. Sci. Technol. 38, 1348–1358.

  Ryaboshapko, A., Bullock, R., Ebinghaus, R., Ilyin, I., Lohman, K., Munthe, J., Petersen, G., Seigneur, C. et al. 2002. Comparison of mercury chemistry models. Atmos. Environ. 36, 3881–3898.

  Ariya, P., Dastoor, A., Amyot, M., Schroeder, W.H., Barrie, L., Anlauf, K., Raofie, F., Puzhkow et al. 2004. The Arctic: a sink for mercury. Tellus 56B, 397–403.
- Ryzhkov, et al. 2004. The Arctic: a sink for mercury. *Tellus* 56B, 397–403. Seigneur, C., Wrobel, J. and Constantinou, E. 1994. A chemical kinetic mechanism for
- atmospheric inorganic mercury. Environ. Sci. Technol. 28, 1589-1597.

- 54. Hall, B. 1995. The gas-phase oxidation of elemental mercury by ozone. Water Air Soil
- Hall, B. 1995. The gas-phase oxidation of elemental mercury by ozone. *Water Air Soil Pollut*. 80, 301–315.

  Munthe, J. 1992. The aqueous oxidation of elemental mercury by ozone. *Atmos. Environ*. 26, Part A(26), 1461–1468.

  Pal, B. and Ariya, P.A. 2004. Studies of ozone initiated reactions of gaseous mercury: kinetics product studies, and atmospheric implications. *Phys. Chem. Chem. Phys.* 6, 572, 579. 572-579
- Calvert, J.G. and Lindberg, S.E. 2005. Mechanisms of mercury removal by O<sub>3</sub> and OH
- in the atmosphere. *Atmos. Environ. 39*, 3355–3367. Sommar, J., Gårdfeldt, K., Strömberg, D. and Feng, X. 2001. A kinetic study of the gas-phase reaction between the hydroxyl radical and atomic mercury. Atmos. Environ 35, 3049-3054.
- Pal, B. and Ariya, P.A. 2004. Gas-phase HOo-initiated reactions of elemental mercury: kinetics, product studies and atmospheric implications. Environ. Sci. Technol. 38, 5555-5566
- Ariya, P.A., Khalizov, A. and Gidas, A. 2002. Reactions of gaseous mercury with atomic and molecular halogens: kinetics, product studies, and atmospheric implica-tions, J. Phys. Chem. 106, 7310-7320.
- Murphy, D.M., Hudson, P.K., Thomson, D.S., Sheridan, P.J. and Wilson, J.C. 2006. Observations of mercury-containing aerosols. *Environ. Sci. Technol.* (in press). Lin, C.J. and Pehkonen, S.O. 1997. Aqueous-free radical chemistry of mercury in the presence of iron oxides and ambient aerosol. *Atmos. Environ.* 31, 4125–4137. Gårdfeldt, K., Sommar, J., Stroemberg, D. and Feng, X. 2001. Oxidation of atomic
- mercury by hydroxyl radicals and photoinduced decomposition of methylmercury in the aqueous phase. *Atmos. Environ.* 35, 303–304.

  Lin, C.J. and Pehkonen, S.O. 1998. Oxidation of elemental mercury by aqueous
- chlorine (HOCl/OCl-): implications for tropospheric mercury chemistry. J. Geophys.
- Res. 103, 28093–28102.

  Munthe, J., Xiao, Z.F. and Lindqvist, O. 1991. The aqueous reduction of divalent
- walline, J., Xiao, Z.F. and Lindqvist, O. 1991. The aqueous reduction of divalent mercury by sulfite. *Water Air Soil Pollut.* 56, 621–630. van Loon, L., Mader, E. and Scott, S.L. 2000. Reduction of the aqueous mercuric ion by sulfite: UV spectrum of HgS O<sub>3</sub> and its intramolecular redox reactions. *J. Phys. Chem.* 104, 1621–1626.
- van Loon, L.L., Mader, E.A. and Scott, S.L. 2001. Sulfite stabilization and reduction of the aqueous mercuric ion: kinetic determination of sequential formation constants.
- J. Phys. Chem. 105, 3190–3195.
  Pehkonen, S.O. and Lin, C.J. 1998. Aqueous photochemistry of divalent mercury with
- organic acids. J. Air Waste Manage. Assoc. 48, 144–150.

  Gårdfeldt, K. and Johnson, M. 2003. Is bimolecular reduction of Hg(II)-complexes possible in aqueous systems of environmental importance? J. Phys. Chem. 107, 4478–4482.

  Prestbo, E., Levin, L., Jansen, J.J., Monroe, L., Laudal, D., Schulz, R., Dunham, G.,
- Aljoe, W. et al. 2004. Interconversion of emitted atmospheric mercury species in coal-fired power plant plumes, 7th International Conference on Mercury as a Global Pollutant, 27 June–2 July 2004, Ljubljana, Slovenia. RMZ–Materials and Geoenviron-ment. 51, 1732–1733.
- ment. 51, 1732–1733.

  Edgerton, E., Hartsell, B. and Jansen, J. 2006. Mercury speciation in coal-fired power plant plumes. Environ. Sci. Technol. 40, 4563–4570.

  Seigneur, C., Abeck, H., Chia, G., Reinhard, M., Bloom, N., Prestbo, E. and Saxena, P. 1998. Mercury adsorption to elemental carbon (soot) particles and atmospheric particulate matter. Atmos. Environ. 32, 2649–2657.

  Scott, S.L., Yusuf, H., Lahoutifard, N. and Maunder, K. 2003. Homogeneous and heterogeneous reactions of atmospheric mercury (II) with sulfur (IV). J. Phys. IV
- France 107, 1201.
  Raofie, F. and Ariya, P.A. 2004. Product study of the gas-phase BrO-initiated oxidation of Hgo: evidence for stable Hg1+ compounds. Environ. Sci. Technol. 38, 4319–4326.
- Goodsite, M.E., Plane, J.M. and Skov, H. 2004. A theoretical study of the oxidation of Hg(0) to HgBr2 in the troposphere. *Environ. Sci. Technol. 38*, 1772–1776. Skov, H., Christensen, J.H., Goodsite, M.E., Heidam, N.Z., Jensen, B., Wahlin, P. and Geernaert, G. 2004. Fate of elemental mercury in the Arctic during atmospheric Geernaert, G. 2004. Fate of elemental mercury in the Arctic during atmospheric mercury depletion episodes and the load of atmospheric mercury to the Arctic. *Environ. Sci. Technol. 38*, 2373–2382.

  Fitzgerald, W.F., Engstrom, D.R., Lamborg, C.H., Tseng, C.-M. and Balcom, P.H. 2005. Modern and historic atmospheric mercury fluxes in northern Alaska: Global sources and Arctic depletion. *Environ. Sci. Technol. 39*, 57–58.

  Malcolm, E.G. and Keeler, G.J. 2002. Measurements of mercury in dew: atmospheric removal of mercury species to a wetted surface. *Environ. Sci. Technol. 36*, 2815–2821.

  Landis, M.S., Lynam, M. and Stevens, R.K. 2005. The monitoring and modeling of mercury species in support of local regional and global modeling. In: *Dynamics of Popular Medical Sci. Medical Sci. Medical Sci. Sci. Medical Sci. Medical Sci. Sci. Medical Sci*

- Landis, M.S., Lynam, M. and Stevens, K.K. 2005. The monitoring and modeling of mercury species in support of local regional and global modeling. In: *Dynamics of Mercury Pollution on Regional and Global Scales*: 2005. Pirrone, N. and Mahaffey, K.R. (eds). Kluwer Academic Publishers, New York, 123–152.

  Vermette, S.J., Lindberg, S.E. and Bloom, N. 1995. Field tests for a regional mercury deposition network: sampling design and test results. *Atmos. Environ.* 29, 247–1252.

- Keeler, G.J., Gratz, L.E. and Al-Wali, K. 2005. Long-term atmospheric mercury wet deposition at Underhill, Vermont. *Ecotoxicology 14*, 71.

  Mason, R.P., Lawson, N.M. and Sheu, G.R. 2000. Annual and seasonal trends in mercury deposition in Maryland. *Atmos. Environ. 34*, 1691.
- Dvonch, J.T., Graney, J.R., Marsik, F.J., Keeler, G.J. and Stevens, R.K. 1998. An investigation of source–receptor relationships for mercury in south Florida using event precipitation data. *Sci. Total Environ. 213*, 95.

  Munthe, J., Hultberg, H., Lee, Y.-H., Parkman, H., Iverfeldt, Å. and Renberg, I. 1995.
- Trends of mercury and methyl-mercury in deposition, run-off water and sediments in relation to experimental manipulations and acidification. Water Air Soil Pollut. 85,
- Hanson, P.J., Lindberg, S.E., Tabberer, T.A., Owens, J.G. and Kim, K.-H. 1995.
- Foliar exchange of mercury vapor: evidence for a compensation point. Water Air Soil Pollut. 80, 73-382.
- Lu, J.Y., Schroeder, W.H., Barrie, L.A., Steffen, A., Welch, H.E., Martin, K., Lockhart, L., Hunt, R.V. et al. 2001. Magnification of atmospheric mercury deposition to polar regions in springtime: the link to troposphere ozone depletion chemistry. Geophys. Res. Lett. 28, 3219–3222.

- Geophys. Res. Lett. 28, 3219–3222.
  Douglas, T.A., Sturm, M., Simpson, W., Brooks, S., Lindberg, S. and Perovich, D. 2005. Elevated mercury measured in snow and frost flowers near arctic sea ice leads. Geophys. Res. Lett. 32, L04502, doi:10.1029/2004GL022132.
  Dommergue, A., Ferrari, C.P., Gauchard, P.-A., Bouton, C.F., Poissant, L., Pilote, M., Jitaru, P. and Adams, F.C. 2003. The fate of mercury species in a sub-Arctic snowpack during snowmelt. Geophys. Res. Lett. 30, 1621.
  Gildemeister, A.E., Graney, J. and Keeler, G.J. 2005. Source proximity reflected in spatial and temporal variability in particle and vapor phase Hg concentrations in Detroit, Mich. Atmos. Environ. 39, 353.
  Sakata, M. and Marumoto, K. 2002. Formation of atmospheric particulate matter in the Tokyo metropolitian area. Atmos. Environ. 36, 239.
- the Tokyo metropolitan area. Atmos. Environ. 36, 239

- 92. Mast, M.A., Campbell, D.H., Krabbenhoft, D.P. and Taylor, H.E. 2005. Mercury transport in a high-elevation watershed in the Rocky Mountain National Park,
- Colorado. Water Air Soil Pollut. 164, 21.
  Weathers, K.C., Simkin, S.M., Lovett, G.M. and Lindberg, S.E. 2006. Predicting hotspots of atmospheric deposition in heterogeneous landscapes. *Ecol. Appl. 16*, 1590–1607.
- Guentzel, J., Landing, W.M., Gill, G.A. and Pollman, C.D. 1998. Mercury and major ions in rainfall, throughfall, and foliage from the Florida Everglades. *Sci. Total Environ.* 213, 43–51.
- Wetherbee, G., Gay, D., Brunette, R.C. and Sweet, C. 2006. Estimated variability of National Atmospheric Deposition Program—Mercury Deposition Network (NADP/MDN) measurements using co-located samplers (submitted). Poissant, L., Pilote, M., Constant, P., Beauvais, C., Zhang, H.H. and Xu, X. 2004.
- Mercury gas exchanges over selected bare soil and flooded sites in the bay St. François wetlands (Québec, Canada). Atmos. Environ. 38, 4205.
- Engle, M.A., Gustin, M.S., Lindberg, S.E., Gertler, A.W. and Ariya, P.A. 2005. The influence of ozone on atmospheric emissions of gaseous elemental mercury and reactive
- gaseous mercury from substrates. *Atmos. Environ.* 39, 7506–7517.

  Hicks, B.B., Wesley, M.L., Lindberg, S.E. and Bromberg, S.M. (eds). 1986.

  Proceedings of the Dry Deposition Workshop of the National Acid Precipitation Assessment Program. March 25–27, 1986. NOAA/ATDD, Oak Ridge, TN, 78 pp.

  Munthe, J., Hultberg, H. and Iverfeldt, A. 1995. Mechanisms of deposition of methylmercury and mercury to coniferous forests. *Water Air Soil Pollut.* 80, 363–371. 98
- Johnson, D.W. and Lindberg, S.E. 1995. Sources, sinks, and cycling of mercury in forested ecosystems. *Water Air Soil Pollut.* 80, 1069–1077.
- Lindberg, S.E. 1996. Forests and the global biogeochemical cycle of mercury. In: Lindberg, S.E. 1996. Forests and the global biogeochemical cycle of mercury. In Regional and Global Mercury Cycles: Sources, Fluxes and Mass Balances. Baeyens, W., Ebinghaus, R. and Vasiliev, O. (eds). Kluwer, Drodrecht, Netherlands, pp. 359–380. Risch, M.R., Prestbo, E.M. and Hawkins, L. 2006. Measurement of atmospheric mercury species with manual-collection and analysis methods (submitted to Water, Air
- and Soil Pollution).
- 103.
- and Soil Poliution). Lindberg, S.E., Dong, W. and Meyers, T. 2002. Transpiration of gaseous mercury through vegetation in a subtropical wetland in Florida. *Atmos. Environ.* 36, 5200–5219. Skov, H., Goodsite, M.E., Brooks, S.B., Lindberg, S.E., Meyers, T.P., Landis, M.S., Larsen, M.R.B., McConville, G. et al. 2006. Fluxes of reactive gaseous mercury measured with a newly developed method using relaxed eddy accumulation. *Atmos. Envion.* 40, 5452–5463.
- CAMNet 2006. Canadian Atmospheric Mercury Measurement Network (CAMNet) http://www.msc.ec.gc.ca/arqp/camnet\_e.cfm.
  Guentzel, J.L., Landing, W.M., Gill, G.A. and Pollman, C.D. 2001. Processes influencing rainfall deposition of mercury in Florida. *Environ. Sci. Technol.* 35, 863. 105.
- Prestbo, E.M., Leutner, J.M. and Pollman, C.D. 2006. Abrupt decrease in mercury wet-deposition concentration and annual flux in Seattle, Washington due to emission point-source changes, In: Proceedings of the International Conference on Mercury as a
- Global Pollutant. Madison, www.mercury2006.org.
  Sakata, M. and Marumoto, K. 2005. Wet and dry deposition fluxes of mercury in Japan. Atmos. Environ. 39, 3139.
  Zhang, H., Poissant, L., Xuc, X. and Pilote, M. 2005. Explorative and innovative dynamic flux bag method: development and testing for mercury air—vegetation gas exchange fluxes. Atmos. Environ. 39, 7481–7493.
  Bullock, O.R. and Brehme, K.A. 2002. Atmospheric mercury simulation using the CMAO model: formulation description and analysis of wet deposition results. Atmos.
- CMAQ model: formulation description and analysis of wet deposition results. *Atmos*. Environ. 36, 2135-2146.
- Cohen, M., Artz, R., Draxler, R., Miller, P., Poissant, L., Niemi, D., Ratte', D., Deslauriers, M. et al. 2004. Modeling the atmospheric transport and deposition of mercury to the Great Lakes. *Environ. Res.* 95, 247.

- 112. Dastoor, A.P. and Larocque, Y. 2004. Global circulation of atmospheric mercury: a modeling study. Atmos. Environ. 38, 147–161.
  Seigneur, C., Vijayaraghavan, K., Lohman, K., Karamchandani, P. and Scott, C. 2004.
- Global source attribution for mercury deposition in the United States. *Environ. Sci. Technol.* 38, 555–569.
- Kim, K.H., Lindberg, S.E. and Meyers, T. P. 1995. Micrometeorological measurements of mercury fluxes over background forest soils in eastern Tennessee. Atmos. Environ.
- Ericksen, J., Gustin, M.S., Schorran, D., Johnson, D., Lindberg, S. and Coleman, J. 2003. Accumulation of atmospheric mercury in forest foliage. *Atmos. Environ.* 37,
- 1613-1622 Lindberg, S.E. and Stratton, W.J. 1998. Atmospheric mercury speciation: concentra-
- tion and behavior of reactive mercury in ambient air. Environ. Sci. Technol. 32, 49–57. Rea, A.W., Lindberg, S.E. and Keeler, G.J. 2001. Dry deposition and foliar leaching of mercury and selected trace elements in deciduous forest throughfall. Atmos. Environ. 35, 1352–1364.
- Munthe, J., Bishop, K., Driscoll, C., Graydon, J., Hultberg, H., Lindberg, S., Matzner,
- Nutritle, J., Bisnop, K., Driscoii, C., Graydon, J., Huttoerg, H., Lindoerg, S., Matzner, E., Porvari, P. et al. 2004. Input-output of Hg in forested catchments in Europe and North America. *RMZ-Materials and Geoenvironment 51*, 1243–1246. Pai, P., Karamchandani, P. and Seigneur, C. 1997. Simulation of the regional atmospheric transport and fate of mercury using a comprehensive Eulerian model. *Atmos. Environ. 31*, 2717–2732.
- Bergan, T., Gallardo, L. and Rodhe, H. 1999. Mercury in the global atmosphere: a
- Belgall, F., Galardo, E. and Rodne, Fl. 1999. Meleculy in the global authosphere: a three-dimensional model study. *Atmos. Environ.* 33, 1575–1585. Shia, R.L., Seigneur, C., Pai, P., Ko, M. and Sze, N.D. 1999. Global simulation of atmospheric mercury concentrations and deposition fluxes. *J. Geophysical Res.*—*Atmos.* 104, 23747–23760.
- Xu, X., Yang, X., Miller, D.R., Helble, J.J. and Carley, R.J. 2000. A regional scale
- Au, A., Talig, A., Minet, D.R., Fichier, J.J. and Carley, K.J. 2000. A regional scale modeling study of atmospheric transport and transformation of mercury. I. Model development and evaluation. *Atmos. Environ.* 34, 4933–4944.

  Petersen, G., Bloxam, R., Wong, S., Munthe, J., Krüger, O., Schmolke, S.R. and Kumar, A.V. 2001. A comprehensive Eulerian modelling framework for airbornmercury species: model development and applications in Europe. Atmos. Environ. 35,
- Seigneur, C., Karamchandani, P., Lohman, K. and Vijayaraghavan, K. 2001. Multiscale modeling of the atmospheric fate and transport of mercury. J. Geophys. Res.—Atmos. 106, 27795–27809.
- Res.—Atmos. 106, Ž7795–27809.
  U.S. EPA. 1995. User's Guide for the Industrial Source Complex (ISC3) Dispersion Models. Vol. II., Description of Model Algorithms. EPA-454|B-95–003b. Office of Air Quality Planning and Standards, Research Triangle Park, NC, 120 pp. Abbott, M.L., Susong, D.D., Krabbenhoft, D.P. and Rood, A.S. 2002. Mercury deposition in snow near an industrial emission source in the western U.S. and comparison to ISC3 model predictions. Water Air Soil Pollut. 139, 95–114. Seigneur, C., Wu, X.A., Constantinou, E., Gillespie, P., Bergstrom, R.W., Sykes, I., Venkatram, A. and Karamchandani, P. 1997. Formulation of a second-generation reactive plume and visibility model. J. Air Waste Manage. Assoc. 47, 176–184. Constantinou, E. and Seigneur, C. 1993. A mathematical model for multimedia health risk assessment. Environ. Software 8, 231–246. U.S. EPA. 2005. Technical support document for the final Clean Air Mercury Rule—

- Tisk assessment. Environ. Software 6, 251–240. U.S. EPA. 2005. Technical support document for the final Clean Air Mercury Rule—Air Quality Modeling. Office of Air Quality Planning and Standards. Available online. http://www.epa.gov/ttn/atw/utility/aqm\_oar-2002-0056-6130.pdf Landis, M.S. and Keeler, G.J. 2002. Atmospheric mercury deposition to Lake Michigan during the Lake Michigan Mass Balance Study. Environ. Sci. Technol. 36, 4519 (520).
- Han, Y.-J., Holsen, T.M., Hopke, P.K. and Yi, S.-M. 2005. Comparison between backtrajectory based modeling and Lagrangian backward dispersion modeling for locating sources of reactive gaseous mercury. Environ. Sci. Technol. 39, 1715-1723.

Dr. Steve Lindberg (Panel Chair) is an emeritus fellow from Oak Ridge National Laboratory, holds adjunct professor positions at the Universities of Michigan, Tennessee, and Nevada. His address: P.O. Box 1895, Graeagle, CA 96103. Lindberg@Now2000.com

Mr. Russell Bullock is a meteorologist at the National Oceanic and Atmospheric Administration (NOAA) Air Resources Laboratory, working in partnership with the US Environmental Protection Agency. His address: ORD, Mail Drop E-243-03, Research Triangle Park, NC 27711. Bullock.Russell@epa.gov

Professor Ralf Ebinghaus is an analytical and environmental chemist, heads the Department for Environmental Chemistry of the Institute for Coastal Research at GKSS Research Centre. and is a professor at University of Lüneburg, Germany. His address: GKSS Research Centre, Inst. for Envir. Chem., Max Planck Str. 1, Geestacht, D-21502, Germany. ralf.ebinghaus@gkss.de

Dr. Dan Engstrom is the director of the St. Croix Watershed Research Station of the Science Museum of Minnesota and an adjunct professor at the University of Minnesota. His address: Science Museum of Minnesota, 16910 152nd St. N, Marine on St. Croix, MN 55047-9794. dre@smm.org

Dr. Xinbin Feng is the vice director and a professor of the State Key Laboratory of Environmental Geochemistry at Institute of

Geochemistry, Chinese Academy of Sciences in Guiyang, China. His address: State Key Laboratory of Environmental Geochemistry, 46 Guanshui Rd., Guizhou 55002 PR, China. xinbin.feng@mail.gyig.ac.cn

Dr. William Fitzgerald is a Board of Trustees Distinguished Professor in the Department of Marine Sciences at the University of Connecticut. His address: University of Connecticut, Dept. Marine Sci., 1080 Shennecossett Rd., Groton, CT 06340.

wfitzger@uconnvm.uconn.edu

Dr. Nicola Pirrone is the head of the Rende Division of the Institute for Atmospheric Pollution of the Italian National Research Council and an adjunct professor at the University of Michigan. His address: CNR-Institite of Atmospheric Pollution, Rende, 87036 Italy. n.pirrone@cs.iia.cnr.it

Dr. Eric Prestbo is the principal and senior research scientist at Frontier Geosciences in Seattle, Washington. His address: Frontier Geosciences, 414 Pontius Ave. N, Seattle, WA 98109. ericp@frontiergeosciences.com

Dr. Christian Seigneur is a vice president at Atmospheric and Environmental Research, Inc., San Ramon, California, a private research and consulting firm. His address: Atmospheric and Environmental Research, 2682 Bishop Dr., Suite 120, San Ramon, CA 94583. cseigneu@aer.com